# Telehealth Trends for Patients with ESRD





KURTIS A. PIVERT, MS
DATA SCIENCE OFFICER

# **Telehealth Trends for Patients with ESRD**

Data Detail

Kurtis A. Pivert, MS<sup>1</sup>

ORCiD ID: 0000-0002-3428-2427

1. American Society of Nephrology, 1401 H Street, NW, Suite 900, Washington, DC 20005

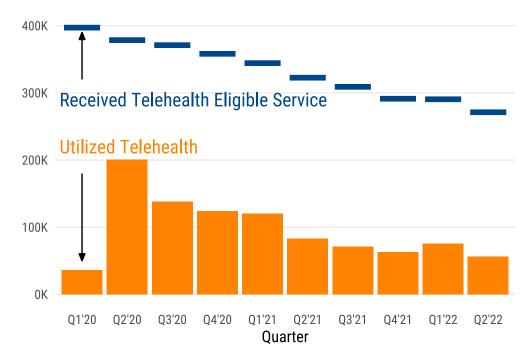
ASN Data American Society of Nephrology 1401 H Street, NW Suite 900 Washington, DC 20005 https://data.asn-online.org



Centers for Medicare & Medicaid Services (CMS) data show declining telehealth use among beneficiaries with end-stage renal disease (ESRD) (Data.CMS.gov 2022). The start of the COVID-19 pandemic led to a five-fold increase in ESRD patients receiving telemedicine in the second quarter (Q2) of 2020, when CMS issued a 1135 waiver reimbursing telehealth visits at the same rates as in-person. Since then the proportion of ESRD patients receiving telehealth-eligible services via telehealth has ebbed, dropping to 21% in Q2 2022.

# **Eligibility for and Utilization of Telehealth Services**

ESRD Medicare Beneficiaries Q1'20-Q2'22



**Source:** data.cms.gov/summary-statistics-on-use-and-payments/medicare-service-type-reports/medicare-telehealth-trends

In the data released by CMS, a telehealth visit was defined as a routine office visit via synchronous real-time audio (audio-only) or audio−video; eligible users as a unique beneficiary who received a telehealth-eligible service; and telehealth user as a unique beneficiary who received ≥1 telehealth service. As of January 1, 2023, 20 ESRD care CPT codes are eligible for telehealth, including home dialysis (Table 1). Yet even at its peak in Q2 2020, the total number of ESRD beneficiaries receiving telehealth services (200,709) represented only 25% of the prevalent ESRD population during that quarter (792,639) (USRDS 2022).

Table 1: Medicare Telehealth-Eligible Services for ESRD

Effective January 1, 2023

	<u> </u>
CPT Code	Short Descriptor
90951	ESRD Service 4 Visits/Month: Patient <2 Years
90952	ESRD Service 2-3 Visits/Month: Patient <2 Years
90953	ESRD Service 1 Visit/Month: Patient <2 Years
90954	ESRD Service 4 Visits/Month: Patient 2-11 Years
90955	ESRD Service 2-3 Visits/Month: Patient 2-11 Years
90956	ESRD Service 1 Visit/Month: Patient 2-11 Years
90957	ESRD Service 4 Visits/Month: Patient 12–19 Years
90958	ESRD Service 2-3 Visits/Month: Patient 12-19 Years
90959	ESRD Service 1 Visit/Month: Patient 12-19 Years
90960	ESRD Service 4 Visits/Month: Patient ≥20 Years
90961	ESRD Service 2-3 Visits/Month: Patient ≥20 Years
90962	ESRD Service 1 Visit/Month: Patient ≥20 Years
90963	ESRD Home Patient Service/Month: Patient <2 Years
90964	ESRD Home Patient Service/Month: Patient 2-11 Years
90965	ESRD Home Patient Service/Month: Patient 12–19 Years
90966	ESRD Home Patient Service/Month: Patient ≥20 Years
90967	ESRD Service/Day Patient: <2 Years
90968	ESRD Service/Day Patient: 2-11 Years
90969	ESRD Service/Day Patient: 12-19 Years
90970	ESRD Service/Day Patient: ≥20 Years

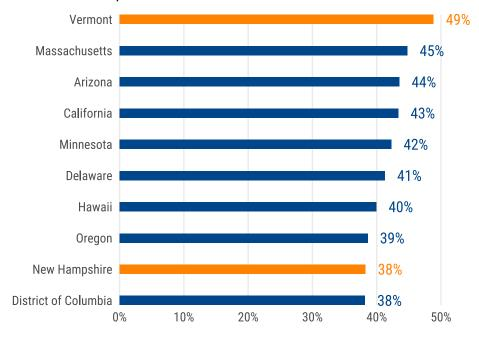
Source: https://www.cms.gov/medicare/medicare-general-information/telehealth/telehealth-codes

# **Strong Telehealth Uptake Among Urban Populations**

Telehealth use spiked across U.S. states in Q2 2020 (range 34%–76%) with top rates seen in states that were already using telehealth to provide care to ESRD beneficiaries. In Q1 2020 prior to the public health emergency, Vermont and Massachusetts were among the states with the highest proportion of ESRD patients using telemedicine, and they remained in the top 10 for average telehealth usage from 2020 through Q2 2022. Of note, just two of these top 10—Vermont and New Hampshire—were also in the top fifth of states by rural population, demonstrating telemedicine's potential draw in urban areas (Bureau 2022b).

# Top 10 in Telehealth

Mean Usage by ESRD Beneficiaries Q1'20-Q2'22 Rural and Urban Populations



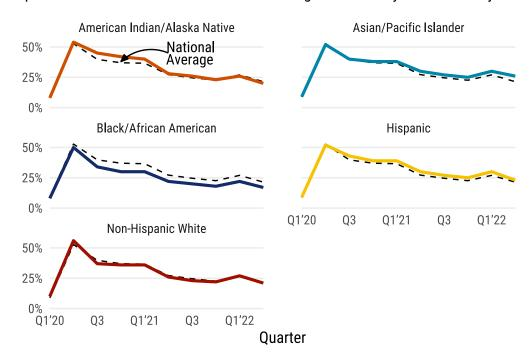
**Sources:** Telehealth data.cms.gov/summary-statistics-on-use-and-payments/medicare-service-type-reports/medicare-telehealth-trends
Rural/Urban www2.census.gov/geo/docs/reference/ua/State\_Urban\_Rural\_Pop\_2020\_2010.xlsx

# Blacks/African Americans Had Lower Telehealth Usage Rates

When telehealth usage by ESRD beneficiaries were aggregated by race and ethnicity, most groups had telehealth usage similar to the national average. However Black/African American patients—who comprise 13.6% of the U.S. population (Bureau 2022a) yet 29% of Americans burdened by ESRD (USRDS 2022)—trailed the national average of telehealth use at each time point, at times by as much as 7.1%, even as CMS data treated audio-only telehealth equivalent to traditional telehealth.

# **Black/African American ESRD Patients Had Lower Telehealth Utilization Rates**

Proportion of ESRD Medicare Beneficiaries Using Telehealth by Race/Ethnicity



**Source:** data.cms.gov/summary-statistics-on-use-and-payments/medicare-service-type-reports/medicare-telehealth-trends

# References

Bureau, U. S. Census. 2022a. "Quick Facts: United States." Washington, DC: U.S. Department of Commerce. 2022. https://www.census.gov/quickfacts/fact/table/US/PST045221.

---. 2022b. "Urban and Rural Classification Press Kit." Washington, DC: U.S. Department of Commerce. 2022. https://www2.census.gov/geo/docs/reference/ua/State\_Urban\_Rural\_Pop\_2020\_2010.xlsx.

Data.CMS.gov. 2022. "Medicare Telehealth Trends." Centers for Medicare & Medicaid Services. 2022. https://data.cms.gov/summary-statistics-on-use-and-payments/medicare-service-type-reports/medicare-telehealth-trends.

USRDS. 2022. "2022 USRDS Annual Data Report: Epidemiology of Kidney Disease in the United States." Bethesda, MD: National Institutes of Health, National Institute of Diabetes; Digestive; Kidney Diseases. 2022. https://www.niddk.nih.gov/about-niddk/strategic-plans-reports/usrds/esrd-quarterly-update.